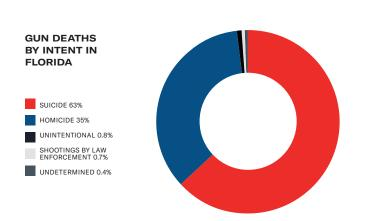


## Gun Violence in Florida

### INTRODUCTION

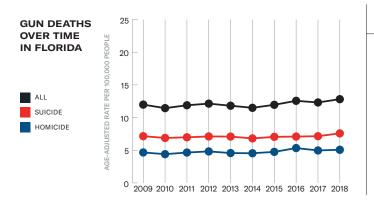
This fact sheet is a summary of data contained in EveryStat for Gun Safety, a free, interactive website that contains data about gun violence by state, county, race and ethnicity, gender, and intent. These materials have been designed for users to better understand how gun violence impacts the communities they care about.

Visit the tool at everytownresearch.org/EveryStat



IN AN AVERAGE YEAR, 2,660 PEOPLE DIE BY GUNS IN FLORIDA. WITH A RATE OF 12.2 DEATHS PER 100,000 PEOPLE, FLORIDA HAS THE 27<sup>TH</sup>-HIGHEST RATE OF GUN DEATHS IN THE UNITED STATES.

In Florida, 63% of gun deaths are suicides and 35% are homicides. This is compared to 61% and 36% respectively, nationwide.



The rate of gun deaths in Florida increased 7%↑ from 2009 to 2018, compared to an 18%↑ increase over this same time period nationwide.

In Florida, the rate of gun suicide increased 6%↑ and gun homicide increased 9%↑ from 2009 to 2018, compared to a 19%↑ increase and an 18%↑ increase nationwide, respectively.

1

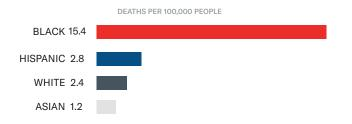
Among the 67 counties in Florida, Duval, Miami-Dade, and Hillsborough counties contain the state's three largest cities, Jacksonville, Miami, and Tampa. These counties have rates of 19.5 gun deaths, 10.7 gun deaths, and 11.0 gun deaths per 100,000 people, respectively. For data on all counties, visit the EveryStat for Gun Safety tool online.

Sources: CDC, Fatal Injury Reports, five-year average: 2014-2018. Percents may not equal 100% due to missing data.

Trends: CDC, Fatal Injury Reports, 2009-2018. County data: CDC, Underlying Cause of Death, five-year average: 2014-2018.

# 63% OF ALL GUN DEATHS IN FLORIDA ARE SUICIDES.

## GUN HOMICIDE BY RACE/ETHNICITY IN FLORIDA



## WHAT FOLLOWS IS THE LATEST DATA ON GUN DEATHS IN FOUR CATEGORIES:

### I. GUN SUICIDE

An average of 1,686 people in Florida die by gun suicide every year—a rate of 7.1 suicides per 100,000 people. In Florida, there is an average of 5 hours between gun suicide deaths.

Across all states, Florida has the 34<sup>th</sup>-highest rate of gun suicides in the country.

White people in Florida are 4 times as likely to die by gun suicide as Black people.

Suicide source: CDC, Fatal Injury Reports, five-year average: 2014-2018.

### **II. GUN HOMICIDE**

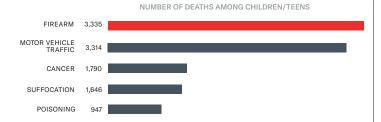
An average of 942 people in Florida die by gun homicide every year—a rate of 4.9 homicides per 100,000 people.

Across all states, Florida has the 19<sup>th</sup>-highest rate of gun homicides in the country. Of all homicides in Florida, 74% involve a gun, compared to 74% nationally.

In Florida, Black people are 6 times as likely to die by gun homicide as white people, compared to 10 times nationwide.

Homicide source: CDC, Fatal Injury Reports, five-year average: 2014-2018. Homicide includes shootings by law enforcement.

## FIREARMS ARE THE LEADING CAUSE OF DEATH AMONG CHILDREN AND TEENS IN THE UNITED STATES



### - III. CHILDREN AND TEENS GUN DEATHS

Firearms are the 2<sup>nd</sup>-leading cause of death among children and teens in Florida.

In Florida, an average of 185 children and teens die by guns every year, and 67% of these deaths are homicides. In the United States, 58% of all gun deaths among children and teens are homicides.

Black children and teens in Florida are 3 times as likely as their white peers to die by guns.

 $Children/teens \ source: CDC, Fatal\ Injury\ Reports, five-year\ average: 2014-2018.\ Leading\ cause\ of\ death: CDC, Fatal\ Injury\ Report, 2018.$ 

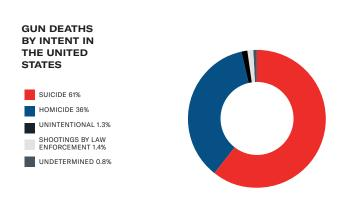
There is insufficient data on intimate partner homicides for this state.

Updated: February 2020



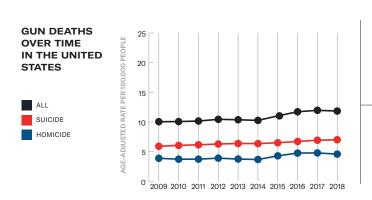
## Gun Violence in the United States

For data on all states and counties, visit everytownresearch.org/EveryStat

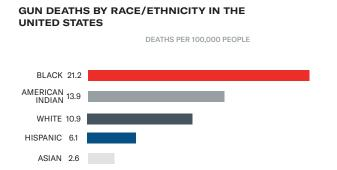


IN AN AVERAGE YEAR, 37,603 PEOPLE DIE BY GUNS IN THE UNITED STATES. THIS EQUATES TO A RATE OF 11.4 DEATHS PER 100,000 PEOPLE.

In the United States, 61% of gun deaths are suicides and 36% are homicides. While Alaska has the highest rate of all gun deaths in the country, Wyoming has the highest rate of gun suicide and DC has the highest rate of gun homicide.



The rate of gun deaths in the United States increased 18%↑ from 2009 to 2018. During that same time period, the rate of gun suicide increased 19%↑ and the rate of gun homicide increased 18%↑.



In the United States, Black people are 2 times as likely to die by guns as their white peers. Across all states, Missouri has the highest rate of gun deaths among Black people, followed by Indiana and Illinois.

For data on all states and counties, visit the EveryStat for Gun Safety tool online.

## IN THE US, THERE IS AN AVERAGE OF 23 MINUTES BETWEEN GUN SUICIDE DEATHS.

## WHAT FOLLOWS IS THE LATEST DATA ON GUN DEATHS IN FOUR CATEGORIES:

### I. GUN SUICIDE

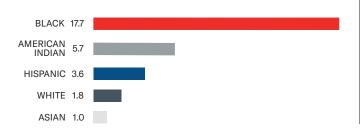
An average of 22,926 people in the US die by gun suicide every year—a rate of 6.7 suicides per 100,000 people. Gun suicide makes up nearly two-thirds of all gun deaths nationwide and one-half of all suicides.

In the US, white people are 3 times as likely to die by gun suicide as Black people.

Suicide source: CDC, Fatal Injury Reports, five-year average: 2014-2018.

### GUN HOMICIDE BY RACE/ETHNICITY IN THE UNITED STATES

DEATHS PER 100.000 PEOPLE



### II. GUN HOMICIDE

An average of 13,890 people in the United States die by gun homicide every year—a rate of 4.3 homicides per 100,000 people.

Of all homicides in the United States, 74% involve a gun.

In the United States, Black people are 10 times as likely to die by gun homicide as white people.

Homicide source: CDC, Fatal Injury Reports, five-year average: 2014-2018. Homicide includes shootings by law enforcement.

### FIREARMS ARE THE LEADING CAUSE OF DEATH AMONG CHILDREN AND TEENS IN THE UNITED STATES





### **III. CHILDREN AND TEENS GUN DEATHS**

Firearms are the leading cause of death among children and teens in the US.

In the United States, an average of 3,062 children and teens die by guns every year, and 58% of these deaths are homicides.

Black children and teens in the United States are 14 times as likely as their white peers to die by gun homicide.

Children/teens source: CDC, Fatal Injury Reports, five-year average: 2014-2018, ages 0-19. Leading cause of death: CDC, Fatal Injury Report, 2018, ages 1-19.

## 59%

# OF FEMALE INTIMATE PARTNER HOMICIDE VICTIMS IN THE UNITED STATES ARE KILLED WITH A FIREARM.

### IV. INTIMATE PARTNER HOMICIDE

From 2014 to 2018, 3,191 women were fatally shot by an intimate partner in the United States. This represents 80% of all intimate partner gun homicides in the country.

Nearly 1 million women alive today have reported being shot or shot at by an intimate partner.

Intimate partner homicide source: FBI, Supplementary Homicide Reports and Florida Department of Law Enforcement, 2014-2018; Sorenson and Schut, "Nonfatal Gun Use in Intimate Partner Violence: A Systematic Review of the Literature."