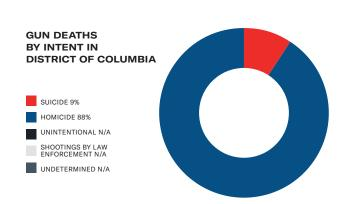


Gun Violence in the District of Columbia

INTRODUCTION

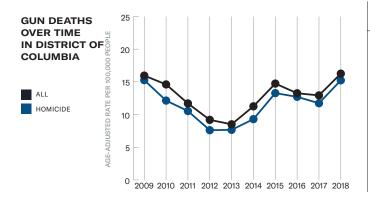
This fact sheet is a summary of data contained in EveryStat for Gun Safety, a free, interactive website that contains data about gun violence by state, county, race and ethnicity, gender, and intent. These materials have been designed for users to better understand how gun violence impacts the communities they care about.

Visit the tool at everytownresearch.org/EveryStat



IN AN AVERAGE YEAR, 108 PEOPLE DIE BY GUNS IN DISTRICT OF COLUMBIA. WITH A RATE OF 13.7 DEATHS PER 100,000 PEOPLE, DISTRICT OF COLUMBIA HAS THE 20TH-HIGHEST RATE OF GUN DEATHS IN THE UNITED STATES.

In District of Columbia, 9% of gun deaths are suicides and 88% are homicides. This is compared to 61% and 36% respectively, nationwide.



The rate of gun deaths in District of Columbia increased 2%↑ from 2009 to 2018, compared to an 18%↑ increase over this same time period nationwide.

In District of Columbia, the rate of gun homicide decreased 0.2%↓ from 2009 to 2018, compared to an 18%↑ increase nationwide. Data on gun suicide was not consistently available in District of Columbia during this time period.

1

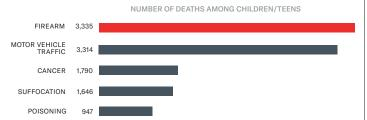
9% OF ALL GUN DEATHS IN DISTRICT OF COLUMBIA ARE SUICIDES.

GUN HOMICIDE BY RACE/ETHNICITY IN DISTRICT OF COLUMBIA

DEATHS PER 100,000 PEOPLE

BLACK 28.3

FIREARMS ARE THE LEADING CAUSE OF DEATH AMONG CHILDREN AND TEENS IN THE UNITED STATES



IN DISTRICT OF COLUMBIA, 88% OF INTIMATE PARTNER GUN HOMICIDE VICTIMS WERE WOMEN.

WHAT FOLLOWS IS THE LATEST DATA ON GUN DEATHS IN FOUR CATEGORIES:

I. GUN SUICIDE

In the District of Columbia, there is an average of 933 hours between gun suicide deaths.

Across all states, District of Columbia has the 51st-highest rate of gun suicides in the country. The average number of gun suicide deaths in the District of Columbia is less than 10 and is therefore suppressed by the CDC.

There is insufficient data on firearm suicides by race and ethnicity for this state to make a comparison.

Suicide source: CDC, Fatal Injury Reports, five-year average: 2014-2018.

II. GUN HOMICIDE

An average of 98 people in District of Columbia die by gun homicide every year—a rate of 12.5 homicides per 100,000 people.

Across all states, District of Columbia has the 1st-highest rate of gun homicides in the country. Of all homicides in District of Columbia, 77% involve a gun, compared to 74% nationally.

There is insufficient data on firearm homicides by race and ethnicity for this state to make a comparison.

Homicide source: CDC, Fatal Injury Reports, five-year average: 2014-2018. Homicide includes shootings by

- III. CHILDREN AND TEENS GUN DEATHS

Firearms are the 1st-leading cause of death among children and teens in District of Columbia.

In District of Columbia, an average of 12 children and teens die by guns every year, and 97% of these deaths are homicides. In the United States, 58% of all gun deaths among children and teens are homicides.

There is insufficient data on gun deaths by race and ethnicity among children and teens for this state to make a comparison.

 $Children/teens\ source: CDC,\ Fatal\ Injury\ Reports,\ five-year\ average: 2014-2018.\ Leading\ cause\ of\ death:\ CDC,\ Fatal\ Injury\ Report,\ 2018.$

IV. INTIMATE PARTNER HOMICIDE

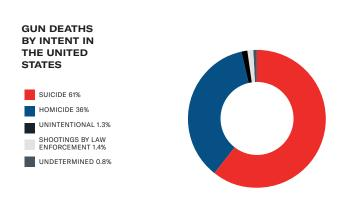
From 2014 to 2018, 7 women were fatally shot by an intimate partner in the District of Columbia. This represents 88% of all intimate partner gun homicides in the state.

Intimate partner homicide source: FBI, Supplementary Homicide Reports and Florida Department of Law Enforcement, 2014-2018.



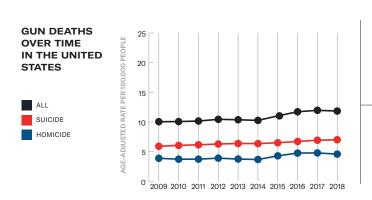
Gun Violence in the United States

For data on all states and counties, visit everytownresearch.org/EveryStat

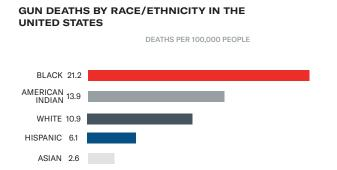


IN AN AVERAGE YEAR, 37,603 PEOPLE DIE BY GUNS IN THE UNITED STATES. THIS EQUATES TO A RATE OF 11.4 DEATHS PER 100,000 PEOPLE.

In the United States, 61% of gun deaths are suicides and 36% are homicides. While Alaska has the highest rate of all gun deaths in the country, Wyoming has the highest rate of gun suicide and DC has the highest rate of gun homicide.



The rate of gun deaths in the United States increased 18%↑ from 2009 to 2018. During that same time period, the rate of gun suicide increased 19%↑ and the rate of gun homicide increased 18%↑.



In the United States, Black people are 2 times as likely to die by guns as their white peers. Across all states, Missouri has the highest rate of gun deaths among Black people, followed by Indiana and Illinois.

For data on all states and counties, visit the EveryStat for Gun Safety tool online.

IN THE US, THERE IS AN AVERAGE OF 23 MINUTES BETWEEN GUN SUICIDE DEATHS.

WHAT FOLLOWS IS THE LATEST DATA ON GUN DEATHS IN FOUR CATEGORIES:

I. GUN SUICIDE

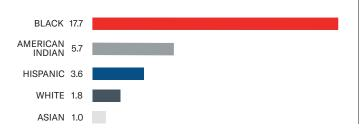
An average of 22,926 people in the US die by gun suicide every year—a rate of 6.7 suicides per 100,000 people. Gun suicide makes up nearly two-thirds of all gun deaths nationwide and one-half of all suicides.

In the US, white people are 3 times as likely to die by gun suicide as Black people.

Suicide source: CDC, Fatal Injury Reports, five-year average: 2014-2018.

GUN HOMICIDE BY RACE/ETHNICITY IN THE UNITED STATES

DEATHS PER 100.000 PEOPLE



II. GUN HOMICIDE

An average of 13,890 people in the United States die by gun homicide every year—a rate of 4.3 homicides per 100,000 people.

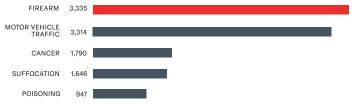
Of all homicides in the United States, 74% involve a gun.

In the United States, Black people are 10 times as likely to die by gun homicide as white people.

Homicide source: CDC, Fatal Injury Reports, five-year average: 2014-2018. Homicide includes shootings by law enforcement.

FIREARMS ARE THE LEADING CAUSE OF DEATH AMONG CHILDREN AND TEENS IN THE UNITED STATES





III. CHILDREN AND TEENS GUN DEATHS

- Firearms are the leading cause of death among children and teens in the US.

In the United States, an average of 3,062 children and teens die by guns every year, and 58% of these deaths are homicides.

Black children and teens in the United States are 14 times as likely as their white peers to die by gun homicide.

Children/teens source: CDC, Fatal Injury Reports, five-year average: 2014-2018, ages 0-19. Leading cause of death: CDC, Fatal Injury Report, 2018, ages 1-19.

59%

OF FEMALE INTIMATE PARTNER HOMICIDE VICTIMS IN THE UNITED STATES ARE KILLED WITH A FIREARM.

IV. INTIMATE PARTNER HOMICIDE

From 2014 to 2018, 3,191 women were fatally shot by an intimate partner in the United States. This represents 80% of all intimate partner gun homicides in the country.

Nearly 1 million women alive today have reported being shot or shot at by an intimate partner.

Intimate partner homicide source: FBI, Supplementary Homicide Reports and Florida Department of Law Enforcement, 2014-2018; Sorenson and Schut, "Nonfatal Gun Use in Intimate Partner Violence: A Systematic Review of the Literature."