

**PORTLAND PARKS & RECREATION<sup>™</sup>** 

Healthy Parks, Healthy Portland

### **Urban Forestry - Fall 2022 Yard Trees**

Thank you for your interest in planting trees! This year, we are offering 21 high-quality tree species. They are all listed below, followed by pictures of each tree.

Note: Certain species are quickly being reserved and quantities are limited. This list is not updated as inventory changes. Many of the trees listed below may no longer be available. Available species are located in the drop-down list on the application.

Common & Scientific Name	Mature Height	Mature Spread	Growth Rate	Preferred Growing Conditions	Fall Color	Comments
Beech, European 'Riversii' Fagus sylvatica 'Riversii'	40-60 ft	40-50 ft	Slow	Full sun to part shade	Golden- bronze	Leaves emerge green and turn deep purple to a purple bronze in summer. Smooth grey bark.
Birch, river 'Heritage' Betula nigra 'Heritage'	40-50 ft	25-30 ft	Fast	Full sun to part shade, clay soil tolerant	Yellow	Exfoliating bark makes for a very appealing tree. High resistance to the bronze birch borer.
Cypress, Arizona 'Blue Ice' Cupressus glabra, 'Blue Ice'	20-40 ft	12-20 ft	Fast	Full sun	Evergreen	A stunning blue color, good for tighter spaces and extremely drought tolerant once established.
Douglas-fir (native) Pseudotsuga menziesii	80-100 ft	30-40 ft	Fast	Full sun, clay soil tolerant	Evergreen	Oregon's State Tree. A Large handsome shade tree, with bluish-green needles.
Filbert, Turkish Corylus colurna	40-50 ft	30-40 ft	Moderate	Full sun to part shade	Yellow	A pyramidal shaped tree that produces edible hazelnuts. Tolerates tough planting sites.
Ginkgo, Presidential Gold Ginkgo biloba 'The President'	50-60 ft	30-40 ft	Slow	Full sun to part shade	Bright Yellow	Classic Ginkgo leaf, seedless variety, with intense yellow fall color.
Hornbeam, European Carpinus betulus	40-60 ft	30-40 ft	Moderate	Full sun	Golden- bronze	Upright oval shaped tree with dense leaves and branching provides nice shade.
Incense-cedar (native) Calocedrus decurrens	60-70 ft	10-15 ft	Moderate	Full sun to part shade.	Evergreen	Narrow upright branching is good for tighter planting locations. Low maintenance and fragrant needles.

Linden, silver 'Sterling' Tilia tomentosa 'Sterling'	50-60 ft	30-40 ft	Moderate	Full sun to part shad, clay soil tolerant	Pale Yellow	Cream colored flower clusters in late spring. Leaves are dark green on top and a bright silver/white underneath where small hairs have a velvety feel.
Oak, cork Quercus suber	60-70 ft	60-70ft	Slow	Full sun	Evergreen	Small, dark green leaves remain on the tree year-round. Has interesting spongy and deeply fissured bark. Drought tolerant.
<b>Oak, interior live</b> <i>Quercus wislizeni</i>	30-50 ft	30-50 ft	Fast	Full sun	Evergreen	Thick holly-like leaves remain on the tree year-round. Drought tolerant.
Oak, Oregon white (native) Quercus garryana	60-70 ft	45-60 ft	Slow	Full sun, needs dry summer soil once established.	Brown	An important Oregon native. A majestic, spreading oak with dark green leaves that will be long lived. Not good for irrigated lawns.
Pine, shore (native) Pinus contorta var. contorta	30-40 ft	30-40 ft	Moderate	Full sun	Evergreen	This medium growing pine has a broad rounded crown with a windswept look.
Pine, Willamette Valley ponderosa (native) Pinus ponderosa var. benthamiana	60-80 ft	25-40 ft	Fast	Full sun, clay soils tolerant.	Evergreen	Does well in Portland's dry summers and wet winters. The orange puzzle-like bark smells like vanilla when mature.
Planetree, London 'Bloodgood' Platanus x acerifolia 'Bloodgood'	60-70 ft	30-40 ft	Fast	Full sun, tolerant of flooding and clay soils	Yellow	Beautiful exfoliating bark with patches of yellow or muted green.
Redwood, coast 'Soquel' Sequoia sempervirens 'Soquel'	70-90 ft	15-30 ft	Fast	Full sun	Evergreen	The young needles on 'Soquel' resemble the giant sequoia needle. Fibrous, carmel- colored bark when mature.
Redwood, dawn Metasequoia glyptostroboides	70-90 ft	20-30 ft	Fast	Full sun, tolerant of flooding	Orange Brown	A unique tree that looks like an evergreen but drops its needles in the fall. Needles are soft to the touch.
Sequoia, giant Sequoiadendron giganteum	70-80 ft	30-40 ft	Fast	Full sun	Evergreen	This tree grows fast and the trunk gets big! Must have enough space to grow. Dense needles with soft, fibrous bark when mature.
<b>Spruce, Pontic</b> <i>Picea orientalis</i>	40-50 ft	20-25 ft	Slow	Full sun to part shade	Evergreen	Dark glossy green needles. Cones are purplish color in the spring, maturing to brown.
<b>Tupelo, 'Wildfire'</b> Nyssa sylvatica 'Wildfire'	40-50 ft	20–30 ft	Slow	Full sun to light shade, tolerant of clay soils	Scarlet Red	Leaves emerge bright red in spring turning to a deep glossy green through the summer. In fall leaves are a vibrant scarlet color mixed with orange.
Zelkova, Japanese 'Village Green' Zelkova serrata	50-80 ft	50-60 ft	Fast	Full Sun	Red	Upright, vase shaped branches resemble the elm tree. Develops attractive bark as it matures. Disease resistant.



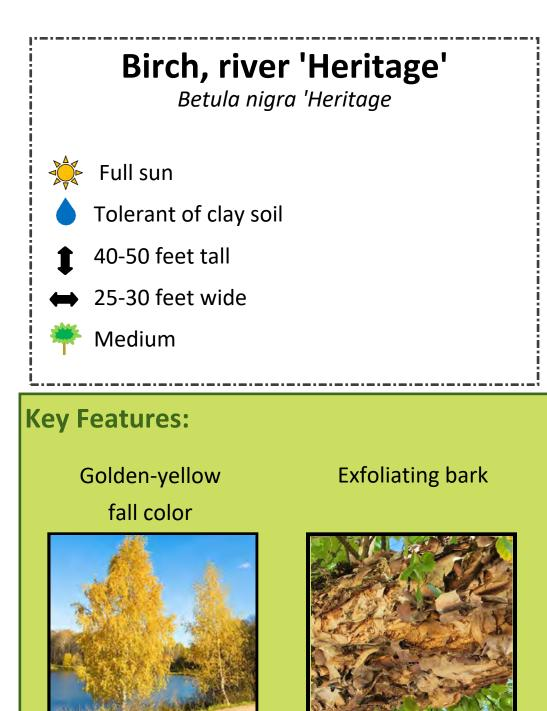




### PORTLAND PARKS & RECREATION


www.portland.gov/freeyardtrees|freetrees@portlandoregon.gov|503-823-4963

Photo credit: gardensonline



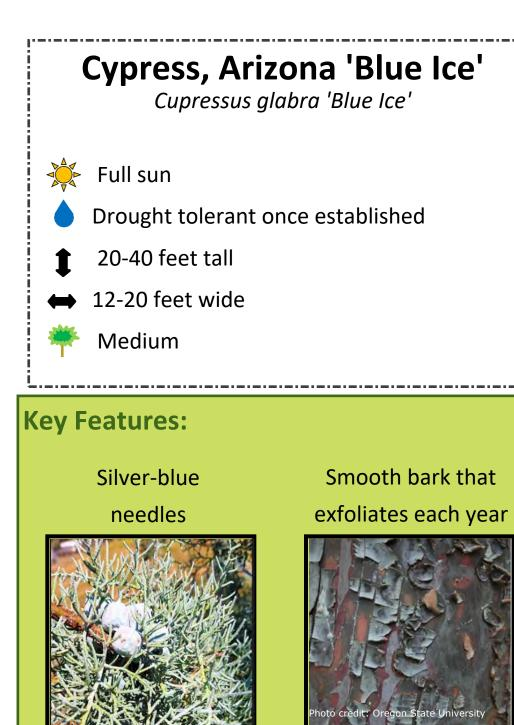


hoto credit:Seattle.gov





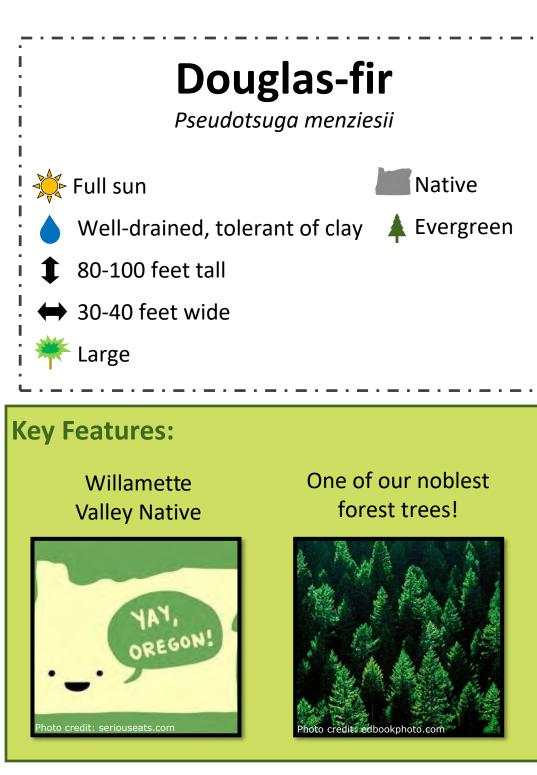
### PORTLAND PARKS & RECREATION








### PORTLAND PARKS & RECREATION





### Oregon state tree!



## Filbert, Turkish

Corylus colurna

Full sun to light shade

Well-drained soil

40-50 feet tall

30-40 feet wide


Medium

### **Key Features:**



Bark becomes flaky with age





### Hazelnuts!

Healthy Parks, Healthy Portland



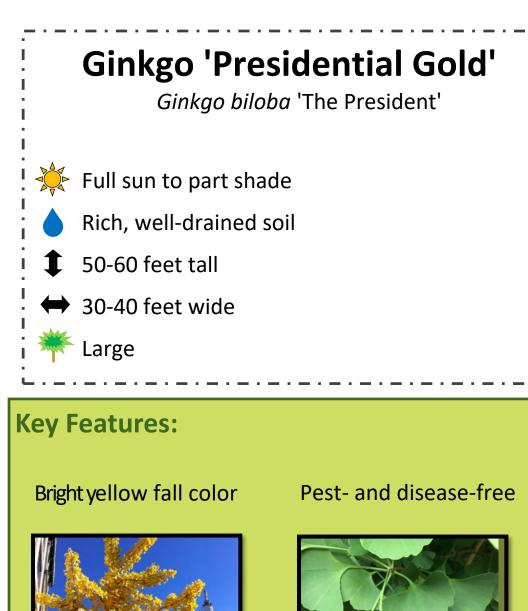
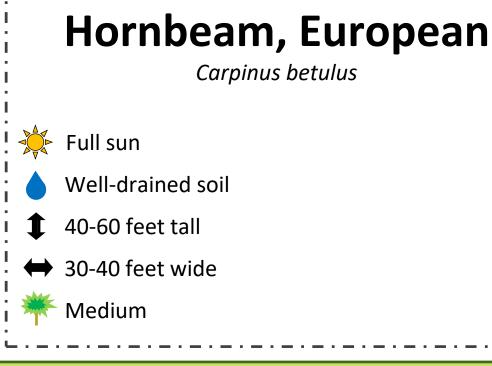




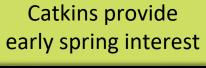
Photo credit: Urbar

## The "living fossil!"

Ż




### **Key Features:**





Smooth, gray, muscle-like bark



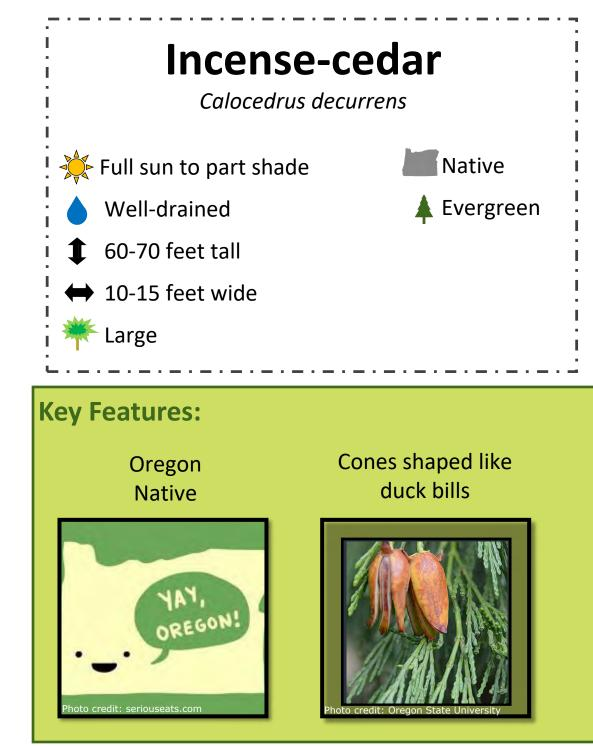


## Rounded form and provides nice shade.



PORTLAND PARKS & RECREATION\*

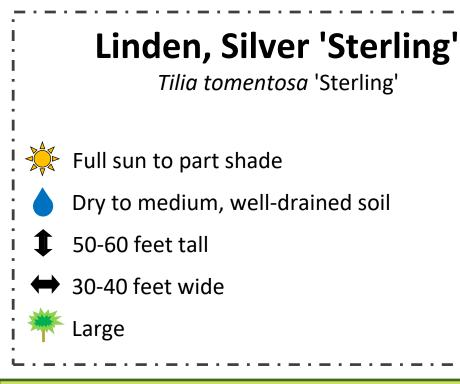
Healthy Parks, Healthy Portland







Healthy Parks, Healthy Portland




### **Key Features:**

Cream-colored flower clusters in late spring



Leaf underside is silver-white with a velvety feel





# Drought tolerant once established!

Healthy Parks, Healthy Portland






### **Key Features:**

Very interesting bark!

### Drought tolerant!

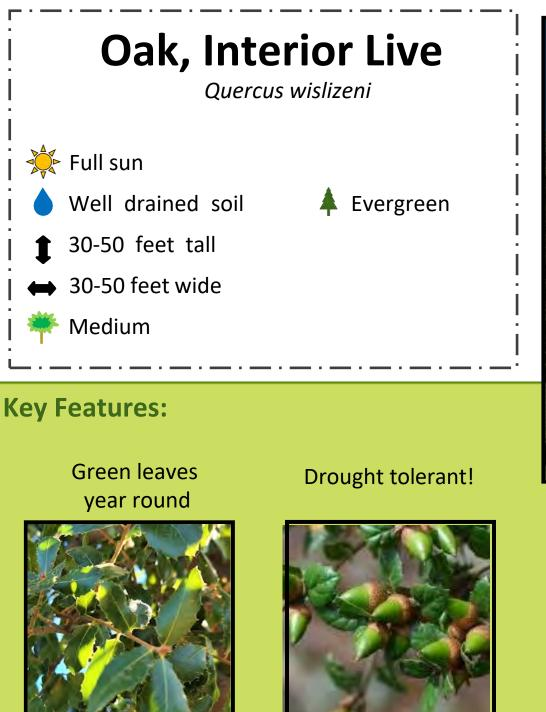




www.portlandoregon.gov/parks/freetrees | freetrees@portlandoregon.gov | 503-823-4963



PORTLAND PARKS & RECREATION



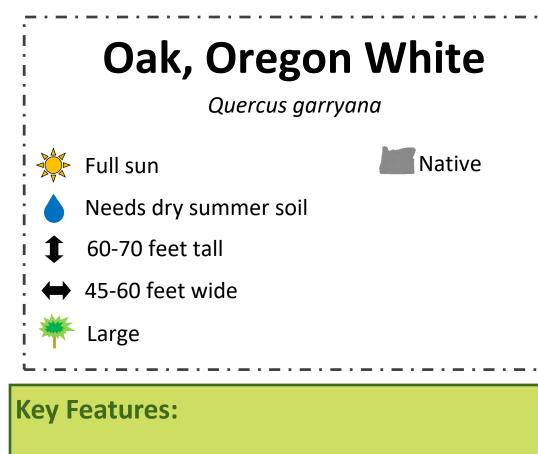
www.portlandoregon.gov/parks/freetrees | freetrees@portlandoregon.gov | 503-823-4963



A climate-forward species!



PORTLAND PARKS & RECREATION™




Willamette Valley Native



Drought tolerant once established





A climate-forward species!

Healthy Parks, Healthy Portland



## Pine, Shore

Pinus contorta var. contorta

Full sun
Moist, well-drained soil
So-40 feet tall
30-40 feet wide
Medium


### **Key Features:**

Willamette Valley Native



### Attractive cones

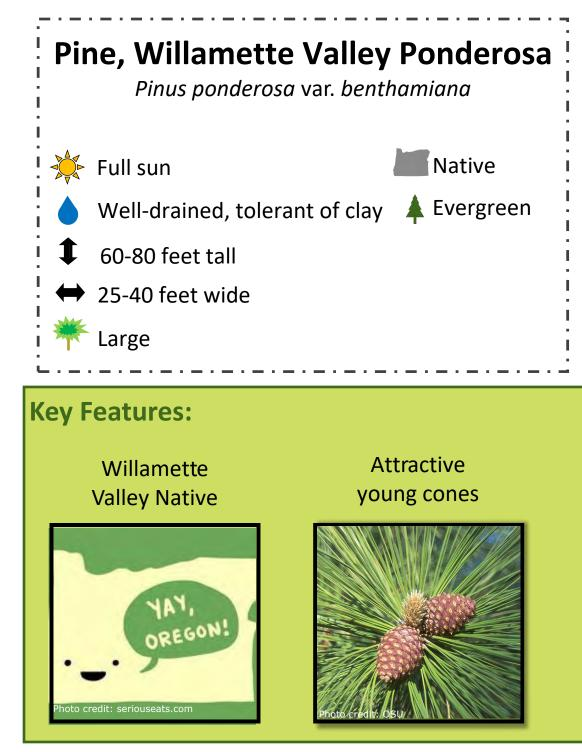




### Interesting windswept look!

Healthy Parks, Healthy Portland



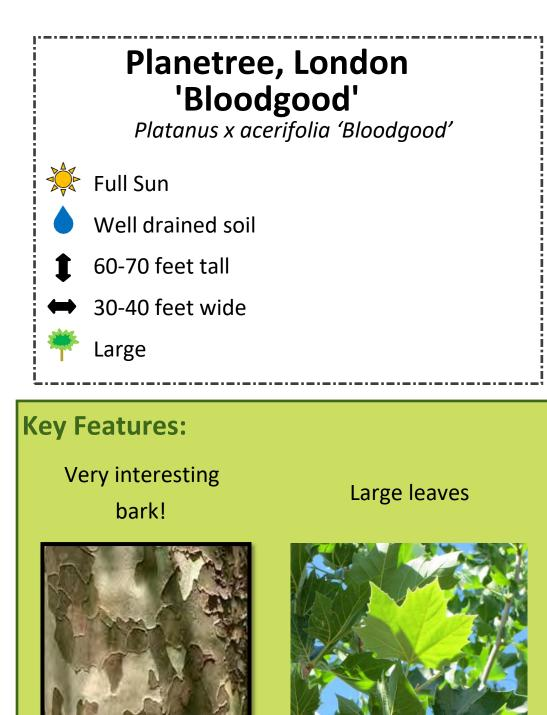




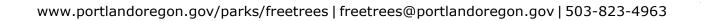
A climate-forward species!

Healthy Parks, Healthy Portland





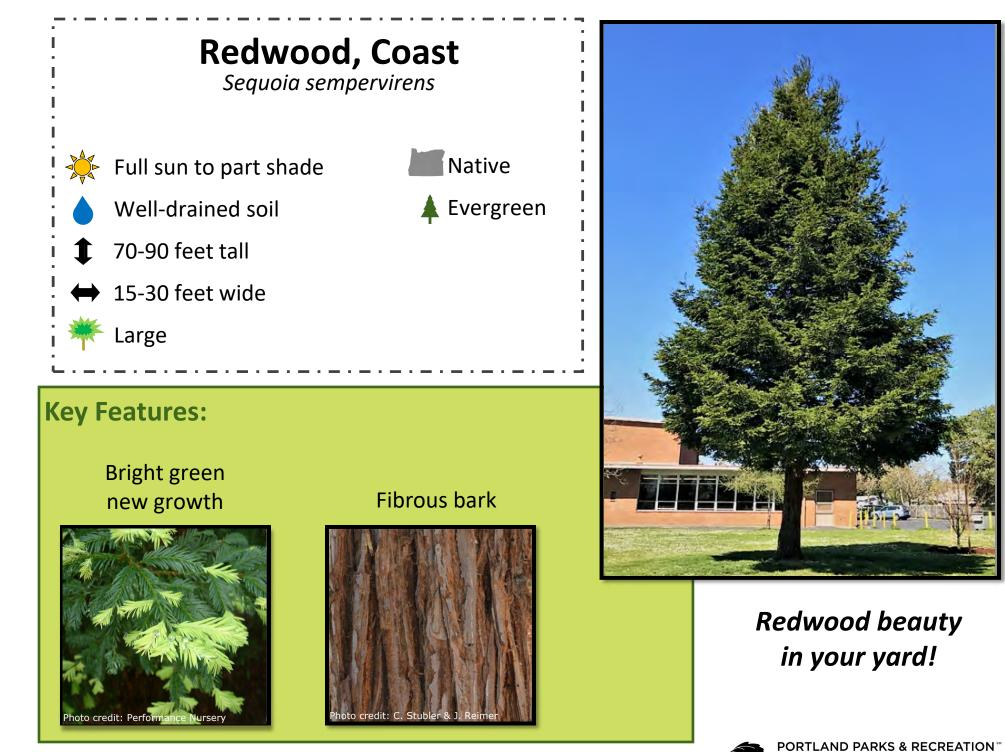




hoto credit: Pinterest

Photo credit: Boething Treeland Farms





www.portland.gov/free-yard-trees | freetrees@portlandoregon.gov | 503-823-4963

## Dawn redwood

Metasequoia glyptostroboides



Full sun to part shade

Moist, fertile soil

70-90 feet tall

20-30 feet wide

Large

## **Key Features:**

Feathery needles, but not an evergreen.

Drops needles in fall

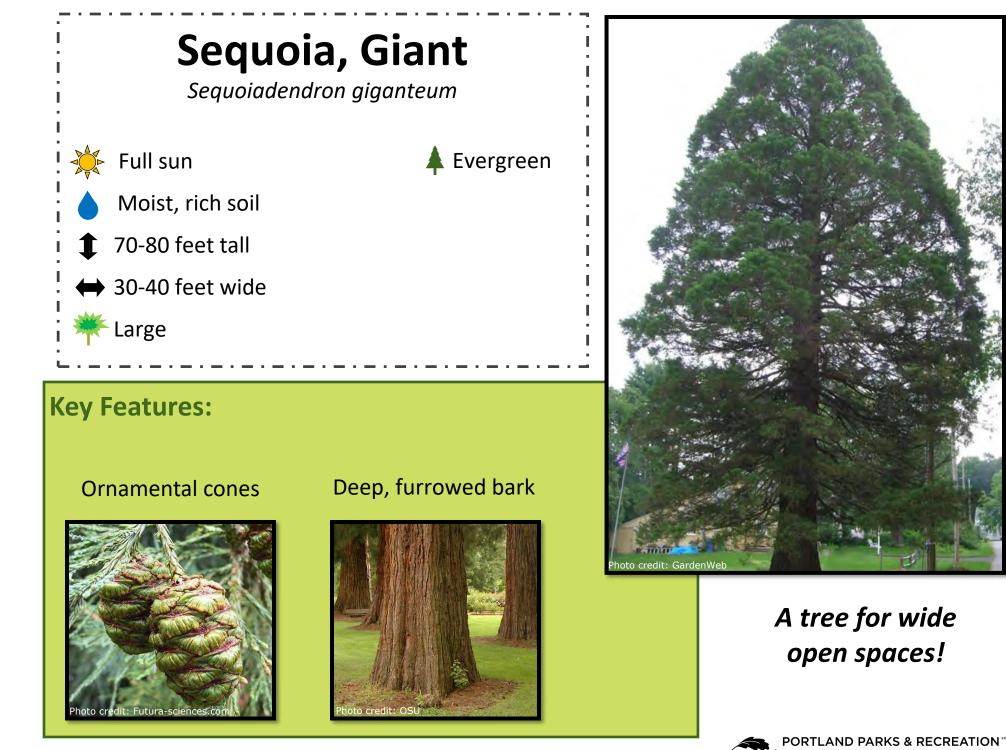


Yellow to rust fall color

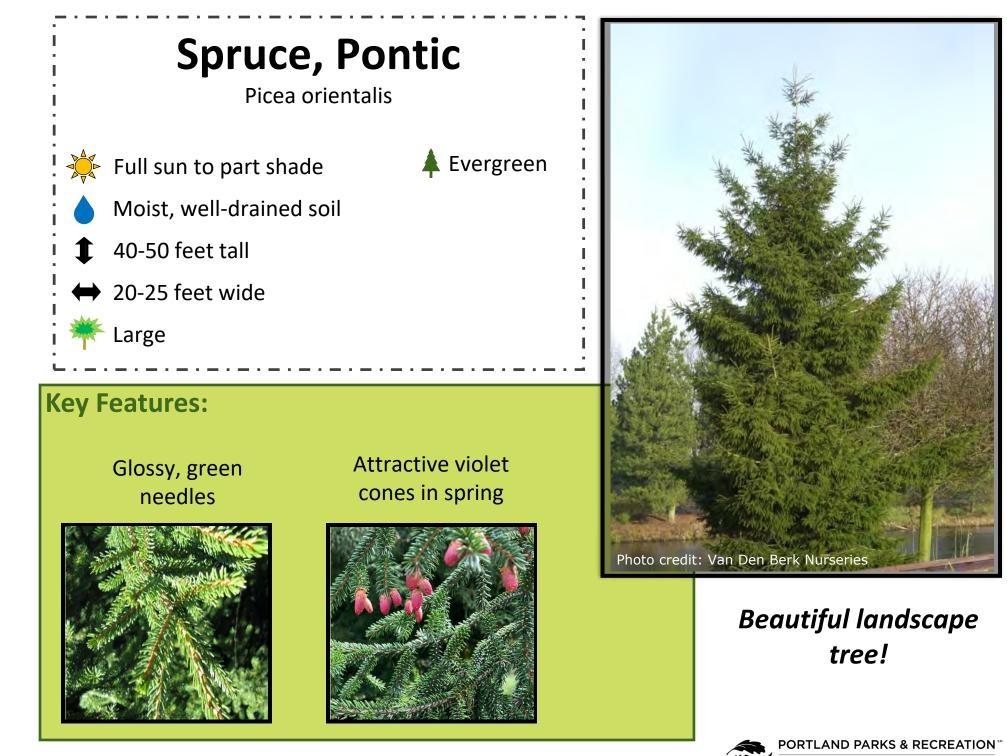








www.portland.gov/free-yard-trees | freetrees@portlandoregon.gov | 503-823-4963



www.portland.gov/free-yard-trees | freetrees@portlandoregon.gov | 503-823-4963

# Tupelo,'Wildfire'

Nyssa sylvatica 'Wildfire'

Full sun to part shade
Moist, well drained soil
40-50 feet tall
20-30 feet wide
Medium

### **Key Features:**

Red fall color

### Fruit attracts birds





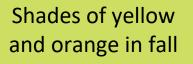






PORTLAND PARKS & RECREATION







### Attractive, peeling bark as tree matures





# Unusual vase shape and brilliant fall color!

Healthy Parks, Healthy Portland

