

Gun Violence in Arizona

OVERVIEW

In an average year, 1,155 people die and 1,017 are wounded by guns in Arizona. Arizona has the 33rd-highest rate of gun violence in the US.



Data on states, congressional districts, and counties: EveryStat.org

Sources

Gun deaths: CDC, WONDER, five-year average: 2016–2020.

Gun violence trends: CDC, WONDER, 2011-2020.

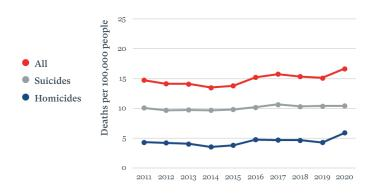
Gun injuries: Ted R. Miller and David Swedler analysis of HCUP nonfatal injury: 2017.

Cost of gun violence: Ted R. Miller analysis of CDC fatal injury: 2018 and HCUP nonfatal injury: 2017.

Totals do not always sum to 100% due to rounding.

GUN DEATHS OVER TIME

In Arizona, the rate of gun deaths increased 13% from 2011 to 2020, compared to a 33% increase nationwide. The rate of gun suicides increased 3% and gun homicides increased 37% compared to a 12% increase and 70% increase nationwide, respectively.




COST OF GUN VIOLENCE

Arizona has the 19th-highest societal cost of gun violence in the US at \$1,081 per person each year. Gun deaths and injuries cost Arizona \$8 billion, of which \$263 million is paid by taxpayers.

GUN DEATHS BY INTENT

In Arizona, 69% of gun deaths are suicides and 27% are homicides. This is compared to 59% and 38% nationwide, respectively.

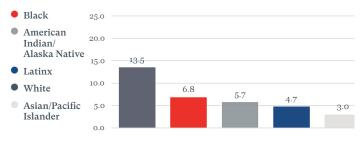




GUN SUICIDES AND SUICIDE ATTEMPTS

Every year, an average of 798 people in Arizona die by gun suicides and 61 are wounded by gun suicide attempts—a rate of 10.4 suicides and 0.9 suicide attempts per 100,000 people. Arizona has the 16th-highest rate of gun suicides and gun suicide attempts in the US.

Gun Suicides By Race/Ethnicity in Arizona

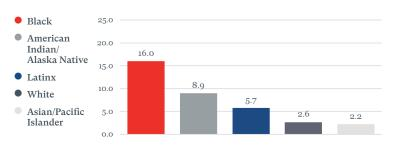


Deaths per 100,000 people

GUN HOMICIDES AND ASSAULTS

Every year, an average of 332 people in Arizona die by gun homicides and 414 are wounded by gun assaults—a rate of 4.8 homicides and 5.9 assaults per 100,000 people. Arizona has the 35th-highest rate of gun homicides and gun assaults in the US. In Arizona, 72% of all homicides involve a gun, compared to 76% nationwide.

Gun Homicides By Race/Ethnicity in Arizona



Deaths per 100,000 people

CHILDREN AND TEENS GUN DEATHS

Guns are the 3rd-leading cause of death among children and teens in Arizona. In Arizona, an average of 78 children and teens die by guns every year, of which 42% of these deaths are suicides and 49% are homicides. In the US, 35% of all gun deaths among children and teens are suicides and 60% are homicides.

Sources

Gun suicides: CDC, WONDER, five-year average: 2016-2020.

Gun homicides: CDC, WONDER, five-year average: 2016–2020. Homicides include shootings by police.

Gun suicide attempts and gun assaults: Ted R. Miller and David Swedler analysis of HCUP nonfatal injury: 2017.

Children and teens gun deaths: CDC, WONDER, five-year average: 2016–2020, ages 0–19; Leading causes of death: CDC, WONDER, 2020, ages 1–19.

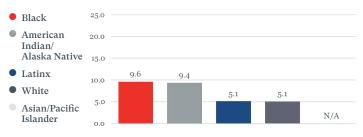
Intimate partner homicides: CDC, National Violent Death Reporting System, 2019; Intimate partner homicides by race and ethnicity: CDC, National Violent Death Reporting System, 2018–2019.

Note: Gun violence data on EveryStat and in this fact sheet includes individuals who die by guns or are wounded by guns and visit a hospital for care. We recognize that the impact of gun violence extends far beyond those who are killed or physically injured. However, data on those who witness an act of gun violence, are threatened with a gun, or know or care for someone wounded or killed is not systematically collected at this time.

INTIMATE PARTNER HOMICIDES

In 2019, 28 women were fatally shot by an intimate partner in Arizona. 78% of female intimate partner homicide victims were killed with a gun, compared to 67% nationwide.

Intimate Partner Homicides by Race/Ethnicity in Arizona



Deaths per 100,000 adults